
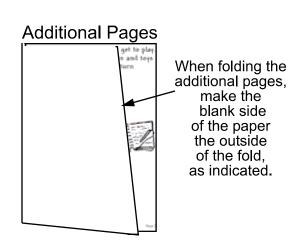
Please complete the following by clicking on the appropriate box and typing in the information:


Child's First Name	
Child's Age	
Name of Dentist: Dr.	

Use the scroll or click on the arrows to view each page. Click the print icon to print the pages for your child to color.

After printing, fold the cover page in half, like a greeting card. Fold and/or cut each additional page (pages 2-9) along the dotted line to make a booklet. Insert pages 2-9 in order inside the cover page. Staple the outside edge of the cover page to complete the book.







My name is and I'm years old. Today I will visit my dentist.
My dentist's name is Dr.



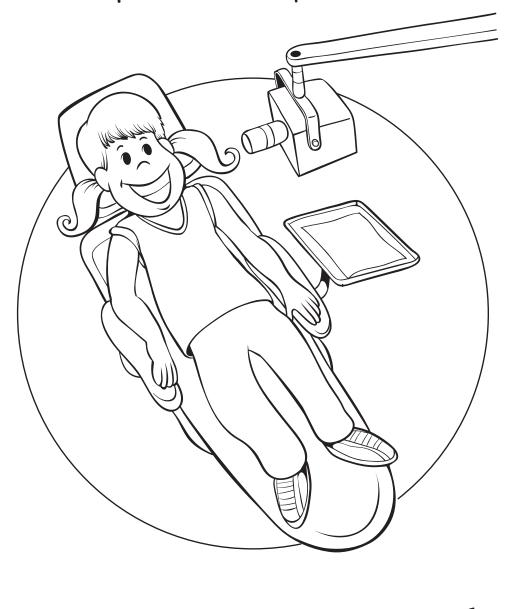
When I visit my dentist I get to play. I will have fun with games and toys while I wait for my turn.



Then, Dr. 's helper calls me.
"Hi, . It is so nice to see you.
Come with me, we are going to have fun today."

My dentist's helper lets me sit in a special chair that's just my size.

I get to see the tooth camera and learn how easy it is to take tooth pictures.



I get to pick out a new toothbrush and learn the best way to brush my teeth.

Then, a tooth polisher is used to shine my teeth so they sparkle bright.
It is kind of like tickling my teeth!





When Dr. and the helpers are all finished, I get to choose a prize for coming to see them. Dr. 's office is like a special tooth club just for kids!



I had so much fun, I can't wait for my next visit!

